

 Wallace State Office Building
 •
 502 E 9th St, Des Moines, IA 50319
 •
 (515) 281.5321
 •
 www.lowaAgriculture.gov

IOWA MONTHLY WEATHER SUMMARY - DECEMBER 2024

<u>General Summary</u>: Temperatures averaged 28.2 degrees or 3.2 degrees above normal, while precipitation averaged 1.24 inches or 0.13 inch below normal. December 2024 ties 1940 and 2003 as the 37th warmest in 152 years of statewide records; it ties 1881 as the 86th driest. A warmer December occurred just last year (3rd warmest) while a drier one was last recorded in 2021.

<u>Temperatures</u>: Monthly average temperatures were above normal statewide with the warmest conditions reported across the middle of the state. December's statewide average maximum temperature was 36.0 degrees, 2.8 degrees above normal while the average minimum temperature was 20.4 degrees, 3.6 degrees below normal. Several stations reported the month's high temperature of 65 degrees on the 7th, on average 28 degrees above normal. Multiple stations reported the month's low temperature of -8 degrees on the 12th and 21st, on average 22 degrees below normal.

<u>Heating Degree Day Totals</u>: Home heating requirements, as estimated by heating degree day totals, averaged 21% more than last December and 8% less than normal. Thus far this heating season, heating degree day totals are running 1% more than last year at this time and 16% less than normal.

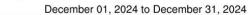
<u>Precipitation</u>: Most of the precipitation that fell during the month was rain as below-average snowfall was reported statewide. Much of western Iowa experienced precipitation deficits in the 0.50 to 1.00 inch range. Pockets of northeast and southeast Iowa observed above-average totals with the wettest conditions near the Iowa-Missouri border; many stations registered totals nearing 1.50-2.00 inches. Monthly precipitation totals ranged from 0.15 inch in Holstein (Ida County) to 4.68 inches at a Community Collaborative Rain, Hail and Snow (CoCoRaHS) network gauge in Bloomfield (Davis County). The statewide average snowfall was 2.3 inches, 5.6 inches below normal. Decorah (Winneshiek County) and Fayette (Fayette County) reported the highest monthly snowfall of 5.6 inches.

<u>US Drought Monitor</u>: As of the first week of December, drought conditions covered 60% of Iowa with D0 (Abnormally Dry) conditions over 33% of Iowa. Drought coverage by category was as follows: D1 (Moderate Drought) – 59%, D2 (Severe Drought) – 1%. Overall drought and dryness in Iowa improved over portions of Iowa with removal of D0 and D1 over southern and northeast Iowa. The current categorical breakdown is: D0 - 23%, D1 - 56%, D2 - 1% and D3 - 35%.

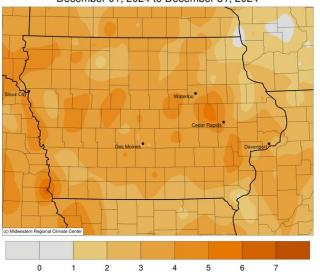
Justin Glisan, Ph.D. State Climatologist of Iowa Iowa Dept. of Agriculture & Land Stewardship Wallace State Office Bldg. Des Moines, IA 50319 Telephone: (515) 281-8981 E-mail: Justin.Glisan@IowaAgriculture.gov

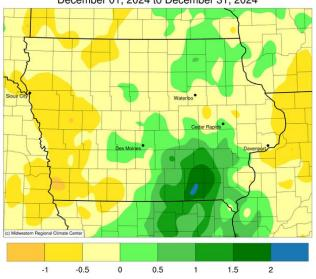
December 2024										
			WEAT	HER BY	/ DISTR	ICTS				
TEMPERATURE (F)		HEATING DEGREE DAYS				PRECIPITATION (inches)				
December 2024		December 2024		Since Jul., 1, 2024		December 2024		Since Jan.1, 2024		SNOWFALL
Average Departure'		Average Departure'		Average Departure'		Average Departure'		Average Departure'		Average
25.1	+3.2	1237	-98	2481	-452	0.56	-0.43	36.01	+5.27	2.1
25.3	+3.1	1231	-98	2482	-445	1.06	-0.21	39.46	+4.24	3.1
25.8	+2.6	1215	-80	2439	-427	1.46	-0.08	39.71	+1.70	3.7
28.5	+3.8	1132	-117	2225	-470	0.68	-0.48	31.78	-1.34	1.3
28.4	+3.3	1135	-103	2221	-440	1.37	+0.01	37.18	+1.13	2.2
29.2	+3.1	1110	-97	2189	-388	1.59	-0.11	39.03	+1.47	1.7
30.8	+3.4	1060	-106	2054	-419	0.71	-0.59	33.14	-2.36	0.4
31.0	+3.1	1054	-97	2037	-405	1.47	+0.04	37.01	-0.09	1.8
31.2	+2.8	1048	-87	2042	-339	2.49	+0.82	39.44	+1.58	2.3
28.2	+3.2	1135	-98	2236	-419	1.24	-0.13	36.95	+1.40	2.3
to in this s	an ant ana h									the a Comulae
	Decemb Average 25.1 25.3 25.8 28.5 28.4 29.2 30.8 31.0 31.2 28.2	December 2024 Average Departure 25.1 +3.2 25.3 +3.1 25.8 +2.6 28.5 +3.8 28.4 +3.3 29.2 +3.1 30.8 +3.4 31.0 +3.1 31.2 +2.8 28.2 +3.2	December 2024 December 2024 Average Departure Average 25.1 +3.2 1237 25.3 +3.1 1231 25.8 +2.6 1215	TEMPERATURE (F) December 2024 Average Departure December 2024 Average Departure Average Departure 25.1 +3.2 1237 25.3 +3.1 1231 25.8 +2.6 1215 28.5 +3.8 1132 29.2 +3.1 1110 30.8 +3.4 1060 31.0 +3.1 1054 31.2 +2.8 1048 28.2 +3.2 1135	WEATHER BY HEATING DEGREE DA December 2024 Average Departure December 2024 Average Departure Since Jul Average 25.1 +3.2 1237 -98 2481 25.3 +3.1 1231 -98 2482 25.8 +2.6 1215 -80 2439 28.5 +3.8 1132 -117 2225 28.4 +3.3 1135 -103 2221 29.2 +3.1 1110 -97 2189 30.8 +3.4 1060 -106 2054 31.0 +3.1 1054 -97 2037 31.2 +2.8 1048 -87 2042 28.2 +3.2 1135 -98 2236	WEATHER BY DISTR TEMPERATURE (F) HEATING DEGREE DAYS December 2024 December 2024 Since Jul., 1, 2024 Average Departure Average Departure Average Departure 25.1 +3.2 1237 -98 2481 -452 25.3 +3.1 1231 -98 2482 -445 25.8 +2.6 1215 -80 2439 -427 28.5 +3.8 1132 -117 2225 -470 28.4 +3.3 1135 -103 2221 -440 29.2 +3.1 1110 -97 2189 -388 30.8 +3.4 1060 -106 2054 -419 31.0 +3.1 1054 -97 2037 -405 31.2 +2.8 1048 -87 2042 -339 28.2 +3.2 1135 -98 2236 -419 * Departures are computed from 1991 * Departures are computed	WEATHER BY DISTRICTS TEMPERATURE (F) HEATING DEGREE DAYS December 2024 December 2024 Since Jul., 1, 2024 December Average Average Departure Average Departure Average Departure Average Departure Average 25.1 +3.2 1237 -98 2481 -452 0.56 25.3 +3.1 1231 -98 2482 -445 1.06 25.8 +2.6 1215 -80 2439 -427 1.46 28.5 +3.8 1132 -117 2225 -470 0.68 28.4 +3.3 1135 -103 2221 -440 1.37 29.2 +3.1 1110 -97 2189 -388 1.59 30.8 +3.4 1060 -106 2054 -419 0.71 31.0 +3.1 1054 -97 2037 -405 1.47 31.2 +2.8 1048 -87 2042 -339	WEATHER BY DISTRICTS TEMPERATURE (F) HEATING DEGREE DAYS PREC December 2024 December 2024 Since Jul., 1, 2024 December 2024 Average Departure Average Departure Average Departure Average Departure December 2024 25.1 +3.2 1237 -98 2481 -452 0.56 -0.43 25.3 +3.1 1231 -98 2482 -445 1.06 -0.21 25.8 +2.6 1215 -80 2439 -427 1.46 -0.08 28.5 +3.8 1132 -117 2225 -470 0.68 -0.48 28.4 +3.3 1135 -103 2221 -440 1.37 +0.01 29.2 +3.1 1110 -97 2189 -388 1.59 -0.11 30.8 +3.4 1060 -106 2054 -419 0.71 -0.59 31.0 +3.1 1054 -97 2037	WEATHER BY DISTRICTS TEMPERATURE (F) HEATING DEGREE DAYS PRECIPITATION December 2024 December 2024 Since Jul., 1, 2024 25.1 +3.2 1237 -98 2482 -445 1.06 -0.21 39.46 25.8 +2.6 1215 -80 2439 -427 1.46 -0.08 39.71 28.5 +3.8 1132 -117 2225 -470 0.68 -0.48 31.78 29.2 +3.1 1110 -97 2189 -388 1.59	WEATING DEGREE DAYS PRECIPITATION (inches) December 2024 Average Departure Average Departure PRECIPITATION (inches) December 2024 Since Jul., 1, 2024 December 2024 Since Jul., 1, 2024 Average Departure Average Departure Average Departure Since Jul., 1, 2024 Average Departure Average Departure Average Departure Since Jul., 1, 2024 Average Departure Average Departure Average Departure Since Jul., 1, 2024 Average Departure Departure Since Jul., 1, 2024 Average Departure Departure Since Jul., 1, 2024 Average Departure Departure

Average Temperature (°F): Departure from 1991-2020 Normals Accumulated Precipitation (in): Departure from 1991-2020 Normals



December 01, 2024 to December 31, 2024





Accumulated Snowfall (in) December 01, 2024 to December 31, 2024

